# **IMMIGRATION COURT**

# Information for Newly Arriving Migrant and Asylum Seekers





**Welcome to Washington!** 



Bem-vindo! ¡Bienvenido! Boyei malamu!







# **Seattle Immigration Court**





## Address 915 2nd Ave., Suite 613 Seattle, WA 98174



# **Seattle Immigration Court**








# **Notice of Hearing**





# **Notice of Hearing**



Access Code (Telephonic)\*

199 633 9047

199 394 6735

199 850 9237

199 358 5271

199 624 7658

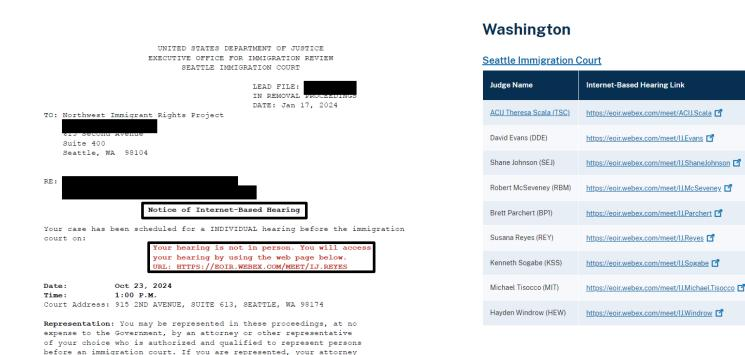
2760 495 5693

199 653 2781

2762 089 3676

199 377 1391

## http://justice.gov/eoir/find-immigration-court-and-access-internet-based-hearings

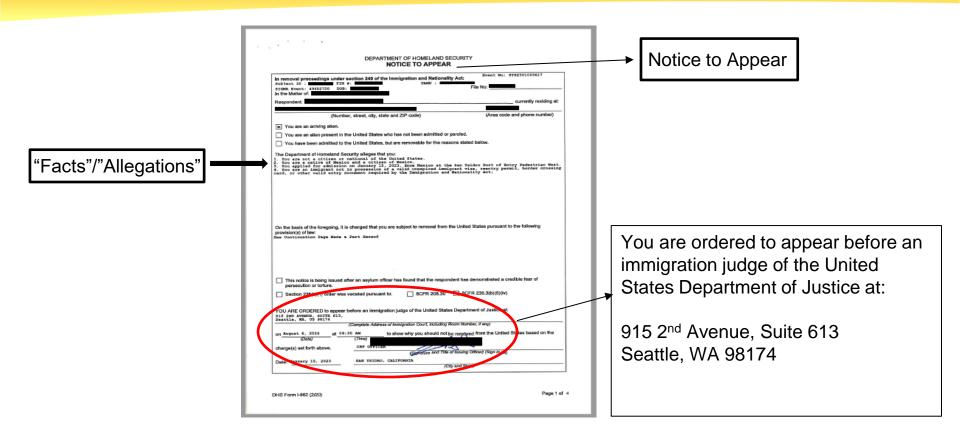


or representative must also appear at your hearing and be ready

to proceed with your case. Enclosed and online at

# **Notice to Appear**





# How to check your case status with the Immigration Court





# **Automated Case Information Website**



https://acis.eoir.justice/gov/en

📰 An official website of the United States government Here's how you know 🗸

EOIR | Automated Case Information

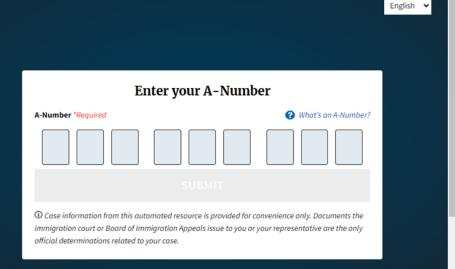
Court Closures Today January 31, 2024 Please check https://www.justice.gov/eoir-operational-status for up to date closures.

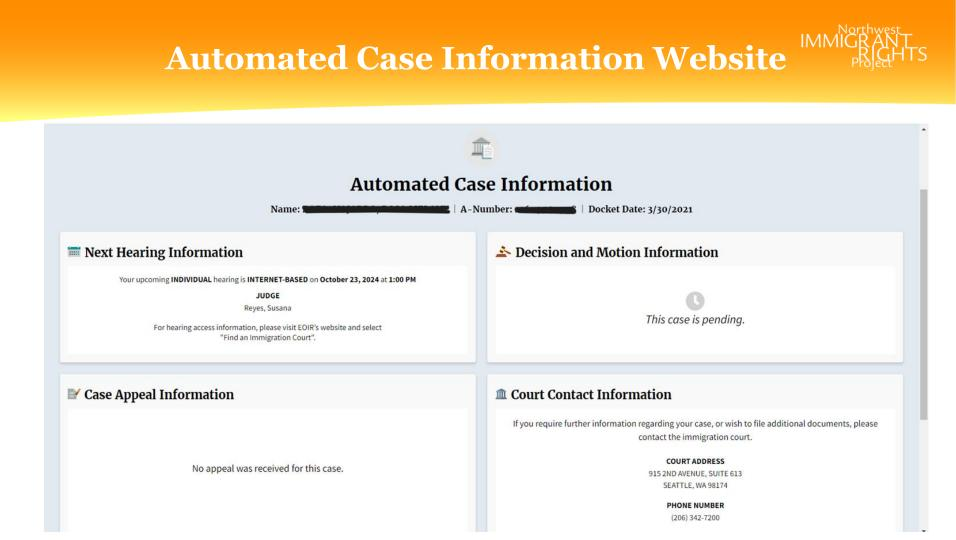


## **Automated Case Information**

Welcome to the Automated Case Information System. The following information relates to the primary case only. Please contact your local court if you need bond hearing information.

If you are a recent arrival and were apprehended between ports of entry on or after May 28, 2021, placed in removal proceedings, and enrolled in Alternatives to Detention, please see the <u>Family</u> <u>Group Legal Orientation Program flyer</u> for more information (<u>Translations</u>).





# **Case Information Hotline**



## Call the Hotline at 1-800-898-7180



- Press "1" for information about the date, time, and location of your hearing, and to confirm the type of hearing;
- Press "2" to review how many days have elapsed since you filed your asylum application with the Immigration Court;
- Press "3" to confirm that your case is still pending before the Immigration Court, and to review any information about removal orders;
- Press "4" to review any information about an appeal; or
- Press "5" for information about filing documents or applications in your Immigration Case.

# How to change your address with the Immigration Court











# How to change your address with the IMMIG Immigration Court?



### Justice.gov > Executive Office for Immigration Review > Form EOIR-33 EOIR Immigration Court Listing

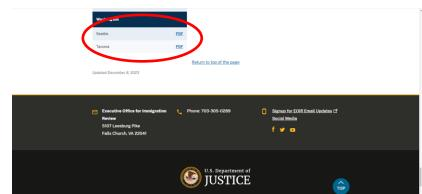
## Form EOIR-33 EOIR Immigration Court Listing



Form EOIR-33 - Change of Address/Contact Information

- · PDF is available for download.
- · Click on the link for the file type for the Hearing Location currently handling your case.
- · Immigration Courts are listed alphabetically first by state, then by city within that state.
- · Jump to your state with the navigation bar below.

OR

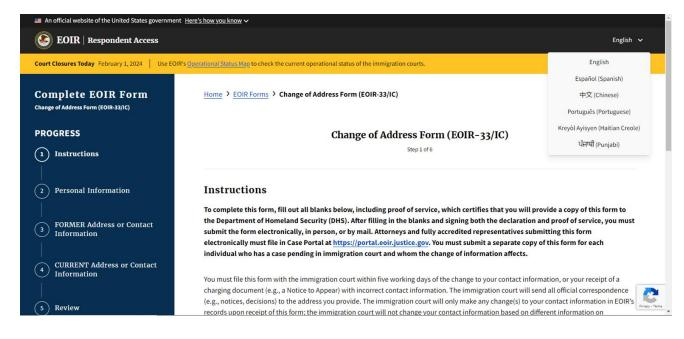


## U.S. Department of Justice Change of Address/Contact Information Form Immigration Court Executive Office for Immigration Review Instructions: To complete this form, fill out all blanks below, including proof of service, which certifies that you will provide a copy of this form to the Department of Homeland Security (DHS). After filling in the blanks and signing both the declaration and proof of service, you must submit the form electronically, in person, or by mail. If submitting electronically, file in Respondent Portal at https://respondentaccess.coir.justice.gov. Attorneys and fully accredited representatives submitting this form electronically must file in Case Portal at <u>https://portal.coi.justice.go.</u> If submitting by mail, follow the mailing instructions on Page 2. You must submit a separate copy of this form for each individual who has a case pending in immigration court and whom the change of information affects. You must file this form with the immigration court within five working days of the change to your contact information, or your receipt of a charging document (e.g., a Notice to Appear) with incorrect contact information. The immigration court will send all official correspondence (e.g., notices, decisions) to the address you provide. The immigration court will only make any change(s) to your contact information in EOIR's records upon receipt of this form; the immigration court will not change your contact information based on different information on pleadings, motions, or other communications with the court. If you fail to appear at any hearing before an immigration judge when notice of that hearing or other official correspondence was served on you or sent to the address is you are re-appear in any maning screek an intringeneous page which instance on unit many contains correspondence, which rest ou you or ream out, expertation you provided, DHS may take you intrin and distor, the immigration court may conduct your hearing in your absence and refer an order of removal, deportation or exclusion against you. If the court enters such an order, you may be ineligible for certain forms of relief from removal under the Immigration and Nationality Act as follows: · If you are in removal proceedings: You will be subject to an order of removal for a period of ten years after the date of entry of the final order. You may also become inclusible for voluntary departure, cancellation of removal, and adjustment of status or change of status If you are in denotation proceedings: You will be subject to an order of denotation for a period of five years after the date of the entry of the final order. You may also become incligible for voluntary departure, suspension of deportation or voluntary departure, and adjustment of status or change of status. · If you are in exclusion proceedings: Your application for admission to the United States may be considered withdrawn. Name - Last, First, Middle, Suffix (if applicable): My FORMER address and phone number were: My CURRENT address and phone number are: "in care of" other person (if any) "in care of" other person (if any) Number; Street; Apartment (if any) Number; Street; Apartment (if any) City, State, and ZIP code; Country (if other than U.S.) City, State, and ZIP code; Country (if other than U.S.) Phone Number (include country code if other than U.S. Phone Number (include country code if other than U.S.) Email Address Email Address I declare under penalty of perjury, pursuant to 28 U.S.C. § 1746, that I am the person named above associated with the A-Number listed above, and that the information contained in this form is true and correct to the best of my knowledge. SIGN HERE PROOF OF SERVICE , provided a copy of this Change of Address Form on, to the Office of the Principal Legal Advisor for DHS Immigration and Customs Enforcement-ICE at: Indicate if electronic/email service, or in-person or mail service (provide Number and Street, City, State, ZIP Code By signing, I agree to provide a copy of this Change of Address Form to the Office of the Principal Legal Advisor for DHS Immigration and Customs Enforcement-ICE at the location I selected above. I understand that I can provide DHS with a copy either electronically through the DHS eService portal (register at https://eserviceregistration.ice.gov), or by mail or personal delivery. □ No service needed. I am an ECAS-registered user who filed through the ECAS Case Portal. SIGN HERE

Form EOIR-33/IC Revised February 2022

# How to change your address with the IMMIG Immigration Court

## https://respondentaccess.eoir.justice.gov/en/forms/eoir33ic/



# **Reminder!**



A true and exact copy of everything you submit to the immigration court, needs to be simultaneously provided to the government attorneys at the address below:

Office of the Principal Legal Advisor DHS-ICE 915 Second Avenue, Suite 708 Seattle, WA 98174



**Types of Hearings at the Immigration Court** 



# **Your first Master Calendar Hearing**








\*Sketches by Bill Hennessy



# **Other Master Calendar Hearings**



#### INSTRUCTIONS FOR SUBMITTING CERTAIN APPLICATIONS IN IMMIGRATION COURT AND FOR PROVIDING BIOMETRIC AND BIOGRAPHIC INFORMATION TO U. S. CITIZENSHIP AND IMMIGRATION SERVICES

#### A. Instructions for Form I-589 (Asylum and for Withholding of Removal)\*

In addition to filing your application and supporting documents with the Immigration Court and serving a complete copy of your application on the appropriate Immigration and Customs Enforcement (ICE) Office of Chief Counsel, you must also complete the following requirements before the Immigration Judge can grant relief or protection in your case:

#### SEND these 3 items to the address below:

(1) A clear copy of the first three pages of your completed Form I-S89 (Application for Asylum and for Withholding of Removal) that you will be filing or how filed with the lumingrains. Occur, which must include your filin ame, your current mailing address, and your alien number (A-number). (Do not submit any documents other than the first three pages of the completed I-S89).

(2) A copy of Form G-28 (Notice of Entry of Appearance as Attorney or Accredited Representative) if you are represented,

#### and

(3) A copy of these instructions.

USCIS Nebraska Service Center Defensive Asylum Application with Immigration Court P.O. Box 87589 Lincoln, N589

Please note that there is no filing fee required for your asylum application.

After the 3 items are received at the USCIS Nebraska Service Center, you will receive

A USCIS receipt notice in the mail indicating that USCIS has received your asylum application, and
An ASC notice for you, and separate Application Support Center (ASC) notices for each dependent included in your application. Each ASC notice will indicate the individual's unique receipt number and will provide instructions for each person to appear for an appointment at a nearby ASC for collection of biometrics (such as your photograph, fingerprint, and aguantury). Hyou do not receive this notice is a weeks, call (400) 375-5233. Hyou also mail applications under instructions B, you will receive 2 notices with different receipt numbers. You must wait for and take heigh scheduling motices to your ASC appointment.

#### You (and your dependents) must then:

 Attend the biometrics appointment at the ASC, and obtain a biometrics confirmation document before leaving the ASC,

and

 Retain your ASC biometrics confirmation as proof that your biometrics were taken and bring it to your future Immigration Court hearings.

#### \* NOTE: IF YOU ARE FILING A FORM I-589 AND/OR ANOTHER APPLICATION, SEE THE REVERSE OF THIS FORM FOR ADDITIONAL INSTRUCTIONS.

Important: Failure to complete these actions and to follow any additional instructions that the Immigration Judge has given you could result in delay in deciding your application or in your application being deemed abandoned and dismissed by the court.

# **Other Master Calendar Hearings**



## What can happen?



- You will get another Master Calendar Hearing to submit your application for asylum or bring a lawyer;
- You may be given a date to submit your asylum application and other evidence to the court;
- You may be given the date for your individual or merits hearing



# **Individual Calendar Hearing**



\*Illustration by Michael Elizabeth Johnson

# **Individual Calendar Hearing**



What is going to happen at my hearing?

- You will be placed under oath
- You will present your case to the judge, explaining why you decided to come to the United States.
- Evidence that you can present to support your case:



Documents (such as police reports, medical reports, etc.), newspaper articles, country conditions reports



Testimony from others



# What if my case is denied?



## **Notice of Appeal**

xecuti	partment of Justice ve Office for immigration Review f Immigration Appeals	OMB# 1125-0002 Notice of Appeal from a De Immigration Judge	ccision of an
ı.	List Name(s) and "A" Number(s) of all Respondent(	s)/Applicant(s):	For Official Use Only
"A" Number(s) on the face of the check or money order.	WARNING: Names and "A" Numbers of Immigration Jodge's decision must be write "A" numbers listed will be the only ones con	n in item #1. The names and	
	the appeal.		
	I am the Respondent/Applicant DHS-ICE (Mark only one box.)		
		OT DETAINED (Mark only or	
4.	My last hearing was at		(Location, City, State)
5.	What decision are you appealing? <u>Mark andy, and hot below</u> , If you want to appeal more than one decision, you must use more than one Notice of Appeal (From DR-85).       In an filing an appeal from the Inmigration Judge's decision in merity proceedings (example: removal, deportation, explume, exclude).       I am filing an appeal from the Inmigration Judge's decision in bond proceedings dated proceedings (example: removal, deportation, explume, exclude).       I am filing an appeal from the Inmigration Judge's decision in bond proceedings dated proceedings of the Immigration appeal from the Immigration Judge's decision denying a motion to respon or a motion to respon or a motion to respon or a motion of the action that you are appealing.)		
			Form EOIR-26 Revised Sept. 2019
	P	age 1 of 3	



**Board of Immigration Appeals** 

Clerk's Office 5107 Leesburg Pike, Suite 2000 Falls Church, VA 22041

# Office of the Principal Legal Advisor, DHS-ICE

915 Second Avenue, Suite 708 Seattle, WA 98174



# For more immigration help please visit nwirp.org





